

Front - Proposed
1:100



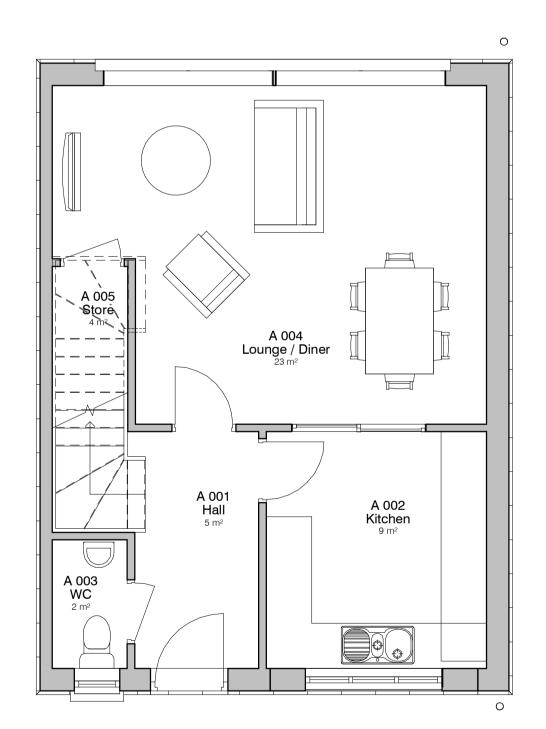
5 Left Side - Proposed



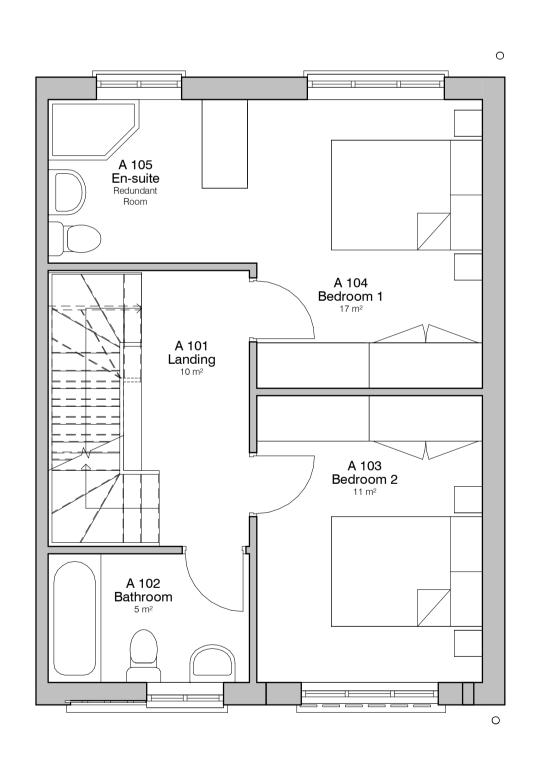
Rear - Proposed
1:100



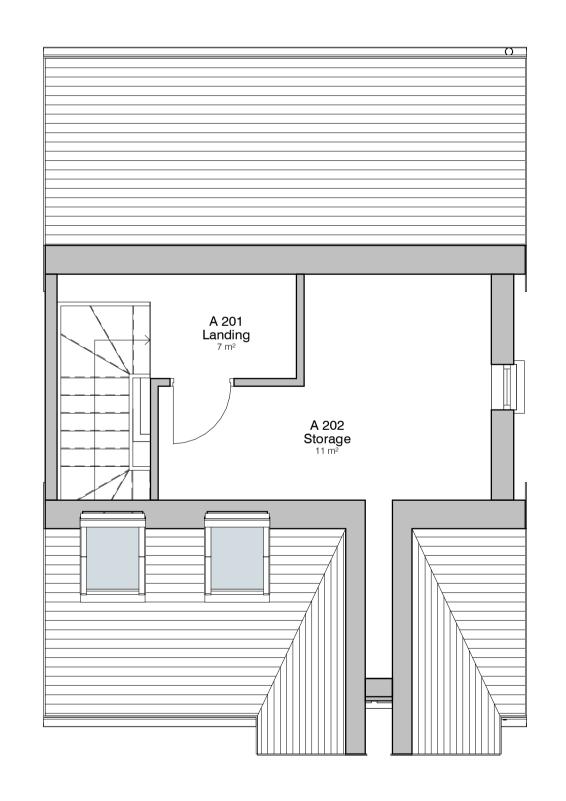
7 Right Side - Proposed



1 Level 0 - GA Proposed

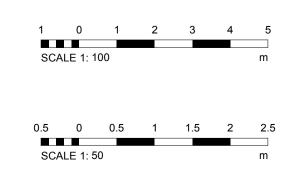


2 Level 1 - GA Proposed



3 Level 2 - GA Proposed

Schedule - Room - Proposed				
Level	Number	Name	Area	
LEVEL 0	A 001	Hall	5 m²	
LEVEL 0	A 002	Kitchen	9 m²	
LEVEL 0	A 003	WC	2 m²	
LEVEL 0	A 004	Lounge / Diner	23 m²	
LEVEL 0	A 005	Store	4 m²	
LEVEL 1	A 101	Landing	10 m²	
LEVEL 1	A 102	Bathroom	5 m²	
LEVEL 1	A 103	Bedroom 2	11 m²	
LEVEL 1	A 104	Bedroom 1	17 m²	
LEVEL 1	A 105	En-suite	Redund Room	
LEVEL 2	A 201	Landing	7 m²	
LEVEL 2	A 202	Storage	11 m²	
			103 m ²	



	REV DESCRIPTION BY DATE	
PROJECT	SCALE @ A1 DATE DRAWN BY	
JG - Type D	As indicated 01 JULY 2021 PY	
CLIENT	STATUS	
Rayton Ltd	PLANNING	
Dranged House Dlane and	PROJECT NO. DRAWING NO. REV.	
Proposed House Plans and Elevations - Type D	DA20020.4. 008.	
DA DEBTAL ARCHITECTURE WWW.debtal.co.uk	NOTES © COPYRIGHT: ALL RIGHTS RESERVED THIS DRAWING MUST NOT BE REPRODUCED WITHOUT PRIOR WRITTEN COMSENT DRAWING TO BE USED FOR THE STATUS INDICATED ONLY ALL DIMENSIONS AND SETTING OUT SHALL BE CHECKED AND COMFIRMED ON SIT BAY DISCREPANCIES TO BE REPORTED TO THE DESIGNER PRIOR TO THE COMMENCEMENT OF ANY WORK, ALL WORK AND MATERIALS TO BE IN ACCORDANCE WITH CURRENT STATUTORY LEGISLATION, RELEVANT CODES OF PRACTICE AND BRITISH STANDARDS, ALL DIMENSIONS ON THIS DRAWING AND MILLIMETERS (UNLESS OTHERWISE STATED) MILLIMETERS (UNLESS OTHERWISE STATED)	